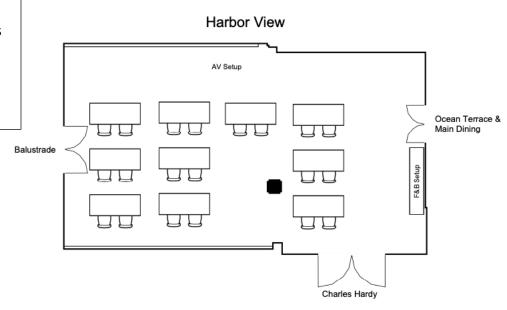
Harbor View Room Specs: Dimensions: 24' x 43'

> Square Feet: 1,032 Room Height: 10'

Harbor View Room Classroom Setup:

- -6ft x 30in Banquet Tables
- -3 People per Table
- -Av Set in front of room
- -F&B Set to side of room

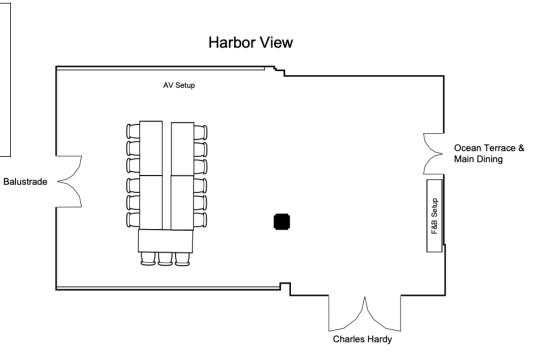
TOTAL SET: 20 people



Harbor View Room U-Shape Setup:

- -6ft x 30in Banquet Tables
- -3 People per Table
- -Av Set in front of room
- -F&B Set to side of room

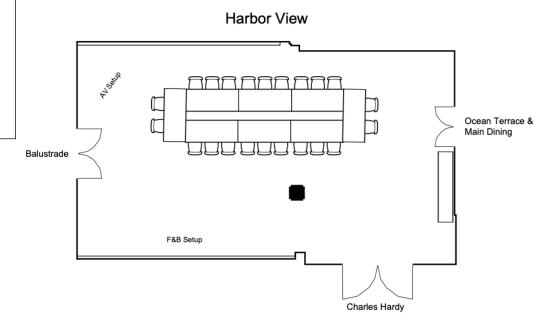
**TOTAL SET: 15 people** 



Harbor View Room Hollow Square Setup:

- -6ft x 30in Banquet Tables
- -3 People per Table
- -Av Set in front of room
- -F&B Set to side of room

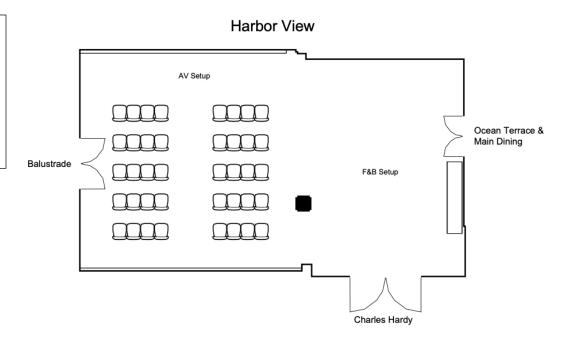
TOTAL SET: 22 people



Harbor View Room Theater Setup:

- -Banquet Chairs
- -8 People per Row
- -Av Set in front of room
- -F&B Set to side of room

TOTAL SET: 40 people



Harbor View Room Conference Setup:

- -6ft x 30in Banquet Tables
- -3 People per Table
- -Av Set in front of room
- -F&B Set to side of room

TOTAL SET: 30 people

## Balustrade Ocean Terrace & Main Dining F&B Setup Charles Hardy

Harbor View

