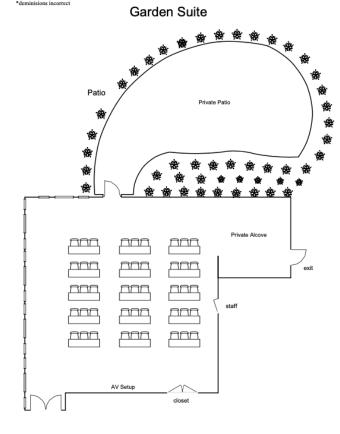
Garden Suite Room Specs:

Dimensions: 37' x 47' Square Feet: 1,369 Room Height: 9'

Garden Suite Classroom Setup:

- -6ft x 18in Banquet Tables
- -3 People per Table
- -AV setup at Front of Room
- -Food and Beverage setup in alcove

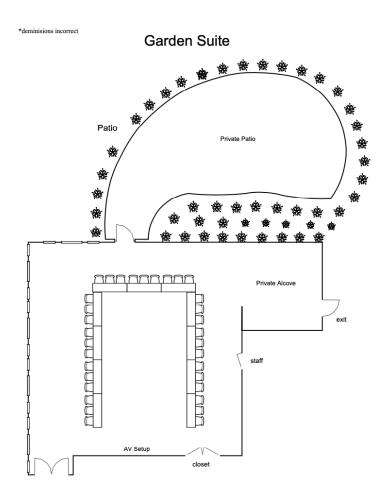
TOTAL SET: 45 people



Garden Suite U-Shape Setup:

- -6ft x 18in Banquet Tables
- -3 People per Table
- -AV setup at Front of Room
- -Food and Beverage setup in alcove

TOTAL SET: 33 people



Garden Suite Hollow Square Setup:

- -6ft x 18in Banquet Tables
- -3 People per Table
- -AV setup at Front of Room
- -Food and Beverage setup in alcove

TOTAL SET: 42 people

Private Patio Private Alcove Av Setup closet

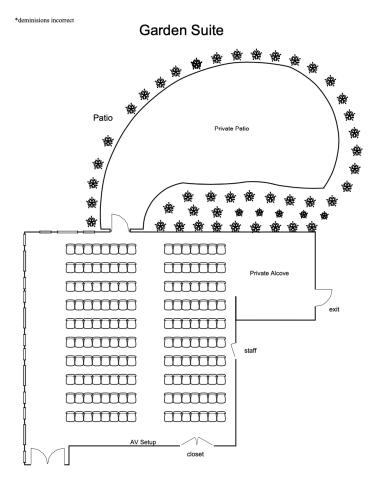
Garden Suite

*deminisions incorrect

Garden Suite Theater Setup:

- -Banquet Chairs
- -815Chairs per Row
- -One central aisle
- -Food and Beverage setup in back of room

TOTAL SET: 150 people



Garden Suite Conference Setup:

- -6ft x 30in Banquet Tables
- -3 People per Table
- -Food and Beverage set in alcove TOTAL SET: 30 people

Private Patio

Private Alcove

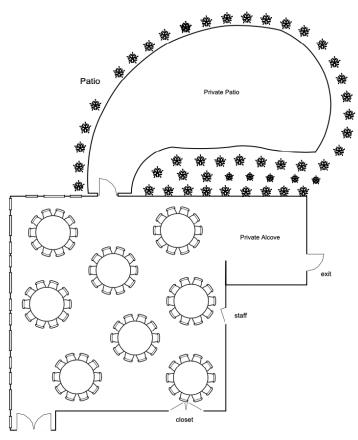
exit

staff

Garden Suite

*deminisions incorrect

Garden Suite



Garden Suite Meal Setup:

- -6ft Rounds Tables
- -10 People per Table
- -8 tables total

TOTAL SET: 80 people

Garden Suite Meal Setup:

- -6ft Rounds Tables
- -10 People per Table
- -7 tables total
- -Bar in the Corner
- -Buffet setup in Alcove

TOTAL SET: 70 people

